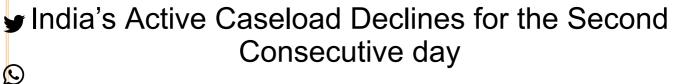
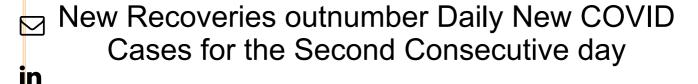


Ministry of Health and Family Welfare





India's Cumulative Vaccination Coverage exceeds 17.5 Crore

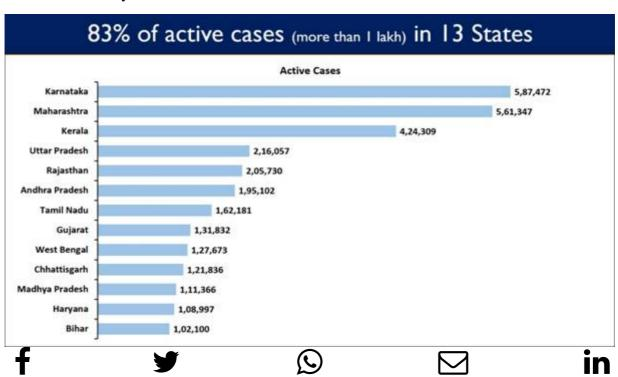
More than 30 lakh beneficiaries of age group 18-44 Vaccinated so far

Posted On: 12 MAY 2021 12:31PM by PIB Delhi

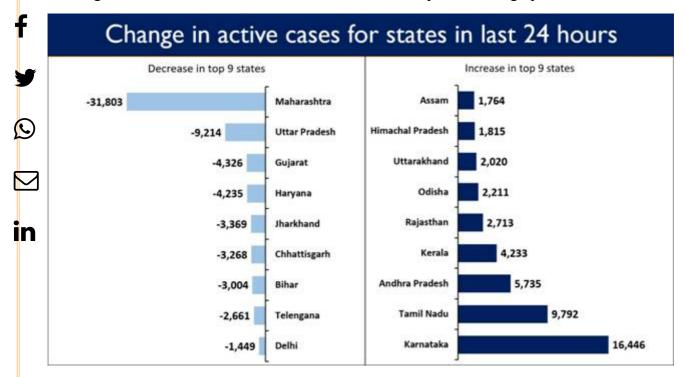
India's total Active Caseload has dipped to **37,04,099 today**. It now comprises **15.87%** of the country's total Positive Cases.

A net decline of 11,122 cases is recorded in the active caseload in the last 24 hours. This is the second consecutive day of decline in the active cases.

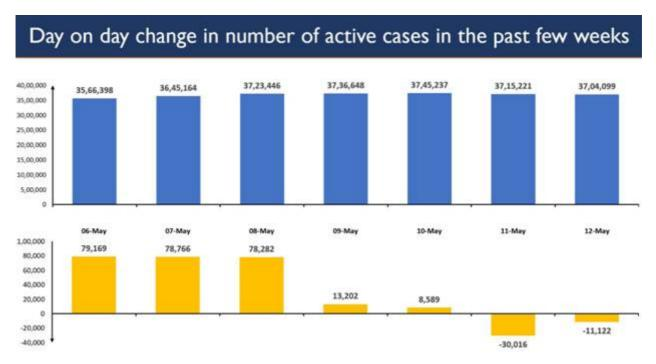
13 States cumulatively account for 82.51% of India's total Active Cases.



The change in active cases for states in the last 24 hours is depicted in the graph below.



The graph below highlights the day-on-day change in the number of active cases in the past few weeks.



India's cumulative recoveries stand at **1,93,82,642** today. The National Recovery Rate is **83.04%**. **3,55,338** recoveries were registered in the last 24 hours.

New Recoveries outshines new daily cases for the second consecutive days.



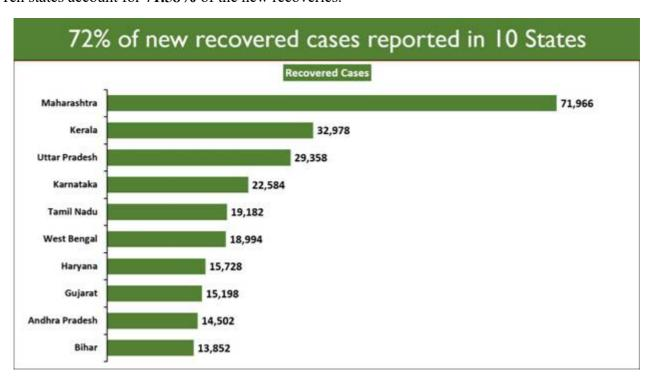








Ten states account for 71.58% of the new recoveries.



Government of India is expeditiously delivering global aid to States/UTs under the "Whole of Government" approach, to augment their efforts in COVID management. 9,200 Oxygen Concentrators, 5,243 Oxygen Cylinders, 19 Oxygen Generation Plants, 5,913ventilators/ Bi PAP and ~3.44LRemdesivir vials received as part of global aid to India have been delivered/ dispatched to States and UTs to strengthen and supplement their COVID response, so far. The Union Government is ensuring a streamlined and fast delivery of the global aid to States and UTsthrough faster custom clearances, and use of air and road.

On the other hand, the cumulative number of COVID-19 vaccine doses administered in the country has exceeded 17.52 Cr today as the Phase-3 of the nationwide Vaccination Drive expands further.

A total of 17,52,35,991 vaccine doses have been administered through 25,47,534 sessions, as per the provisional report till 7 am today. These include 95,82,449 HCWs who have taken the 1st dose and 65,39,376 HCWs who have taken the 2nd dose, 1,41,49,634 FLWs (1st dose), 79,52,537 FLWs (2nd dose), 30,44,463 beneficiaries under 18-45 age group (1st dose), 5,58,83,416 (1st dose) and 78,36,168 (2nd dose) beneficiaries aged 45 to 60 years. 5,39,59,7721 st dose beneficiaries and 62,88,176 2nd dose beneficiaries of more than 60 years old.

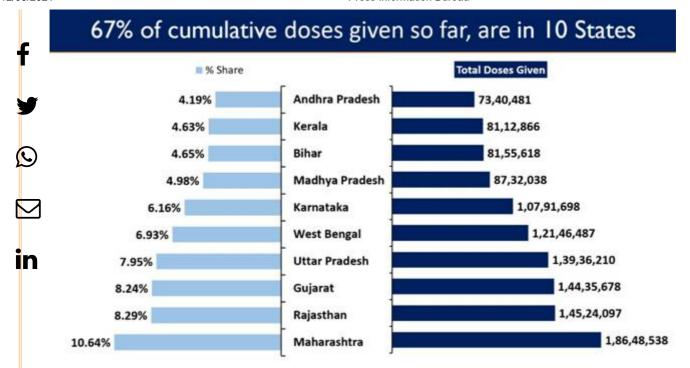
HCWs	1 st Dose	95,82,449
	2 nd Dose	65,39,376
FLWs	1 st Dose	1,41,49,634
	2 nd Dose	79,52,537
Age Group 18-44 years	1 st Dose	30,44,463
Age Group 45 to 60 years	1 st Dose	5,58,83,416
	2 nd Dose	78,36,168
Over 60 years	1 st Dose	5,39,59,772
	2 nd Dose	1,62,88,176
	Total	17,52,35,991

Ten states account for 66.67% of the cumulative doses given so far in the country.









4,79,282 beneficiaries of the age group 18-44 years received their first dose of COVID vaccine in the last 24 hours and cumulatively **30,44,463** across 30 States/UTs since the start of phase-3 of vaccination drive. Table below shows the cumulative vaccine doses administered to 18-44 years age group till now.

S. No.	States	Total	
1	A & N Islands	1,099	
2	Andhra Pradesh	812	
3	Assam	1,22,442	
4	Bihar	2,39,453	
5	Chandigarh	2	
6	Chhattisgarh	1,026	
7	Delhi	4,21,487	
8	Goa	1,344	
9	Gujarat	3,56,297	
f	7	\bigcirc	

2/05/20	05/2021		Press Information Bureau	
f	10	Haryana	3,30,236	
	11	Himachal Pradesh	14	
	12	Jammu & Kashmir	29,659	
O	13	Jharkhand	94	
M	14	Karnataka	47,627	
in	15	Kerala	586	
	16	Ladakh	86	
	17	Madhya Pradesh	48,985	
	18	Maharashtra	5,96,090	
	19	Meghalaya	4	
	20	Nagaland	4	
	21	Odisha	69,018	
	22	Puducherry	1	
	23	Punjab	4,835	
	24	Rajasthan	4,91,826	
ì	25	Tamil Nadu	19,810	
	26	Telangana	500	
	27	Tripura	2	
	28	Uttar Pradesh	2,17,292	
	29	Uttarakhand	34,157	
	30 4	West Bengal	9,675	
		•		

Total	30,44,463
-------	-----------

More than 24.4 lakh vaccination doses were administered in the last 24 hours.

As on Day-116 of the vaccination drive (11th May, 2021), 24,46,674 vaccine doses were given. Across 18,543 sessions, 10,92,452 beneficiaries were vaccinated for 1st dose and 13,54,222 beneficiaries received their 2nd dose of vaccine.

Date: 11th May, 2021 (Day-116)

HCWs	1 st Dose	17,147
	2 nd Dose	32,699
FLWs	1 st Dose	90,338
	2 nd Dose	96,445
18-44 years	1 st Dose	4,79,282
45 to 60 years	1 st Dose	3,58,076
	2 nd Dose	6,19,017
Over 60 years	1 st Dose	1,47,609
	2 nd Dose	6,06,061
Total Achievement	1 st Dose	10,92,452
	2 nd Dose	13,54,222

3,48,421 new cases were registered in the last 24 hours.

Ten States reported 71.22% of the new cases in last 24 hours.

Maharashtra has reported the highest daily new cases at 40,956. It is followed by Karnataka with 39,510 while Kerala reported 37,290 new cases.











The graph below highlights the trajectory of daily new cases and daily tests being conducted in the country.



The National Mortality Rate currently stands at 1.09%.

4,205 deaths were reported in the last 24 hours.

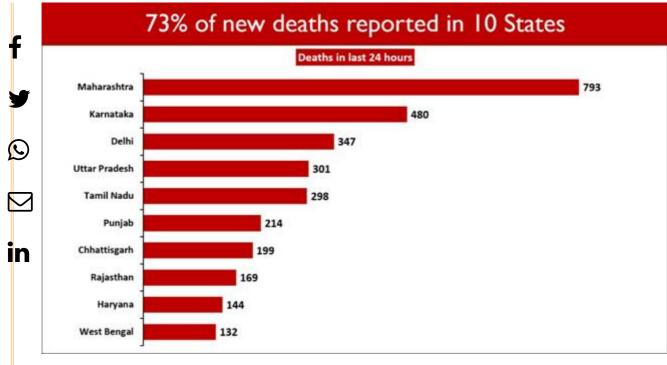
Ten States account for **73.17%** of the new deaths. Maharashtra saw the maximum casualties (793). Karnataka follows with 480 daily deaths.











MV

HFW/COVID States data/12th May2021/2

(Release ID: 1717870) Visitor Counter: 12

Read this release in: Urdu , Hindi , Marathi , Bengali , Gujarati , Tamil , Telugu , Malayalam







